

krede | chair collection



www.krede.co.kr

 HEAD OFFICE
 A417, 25, Beobwon-ro 11-gil, Songpa-gu, Seoul, Korea

 T 82 2 6254 5432
 F 82 2 6254 5433

 sales@krede.co.kr
 Sales@krede.co.kr

krede

크레디

可瑞德

[kredi:]



[kredi:]







Keep your perfect balance between efficiency and comfort with KREDE.



design JOYN

krede

5



UZUO factory

K10


Combining the latest in comfort and technology, K10 offers easy-to-use features and breathable mesh, delivering the most comfort and the sustainable quality for long time work.

7



Outstanding Performer at Workplace, K10

The most advanced synchronized tilting mechanism of K10 realizes the ergonomic ideal of chair synchronizing with user's body in motion. Maximum adjustability with easy handlings of the smartly designed levers completes the highest performance of K10.





K10

K10 has the most advanced functions such as adjustable headrest with spring tension, 4D armrests, lumbar support, depth adjustable seatrest, etc., to maximize the users' working efficiency.





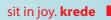
K10M

It gives vitality to the space and a pleasant impression. K10M chair helps you to focus on productive learning and work by providing vitality and comfort to your work.





13



User-Friendly Sitting Experience, K10M

K10M is an another version of K10 with all-mesh task seating for more elastic reaction to frequent posture changing and various body type.

-



-

- 7-

K10M

Highly Elastic Soft Mesh

K10M chose highly elastic soft mesh for both backrest and seatrest to provide customized comfort.







DETAIL & FUNCTION



1,2. Adjustable Headrest (Optional)

The headrest is height adjustable, especially, it helps the user's head maintain comfortable position all the time by natural reaction when tilted.

5,6. Adjustable Armrest

The armrest is height adjustable depending on user's preference, and it also offers additional forward/backward, left/right and angle adjustment.

8. Adjustable Seat

The depth of seat is adjustable up to 60mm depending on the user's preference.

3,4. Adjustable Lumbar Support

The lumbar support is height and depth adjustable.

7. Highly Elastic Soft Mesh

K10M chose highly elastic soft mesh for both backrest and seat to provide customized comfort.

VARIATION

K10



K10A (BK) K10A-BS (WH)

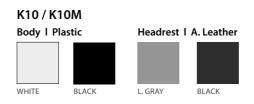
2-Way Adjustable Headrest Adjustable Armrest (4D) 2-Way Adjustable Lumbar Support Depth Adjustable Seatrest Synchronized Tilt Mechanism Engineering Plastic Base Urethane Casters 720 x 580 x 1150~1215

K10M

K10A-QW (BK) K10A-QW-BS (WH)

2-Way Adjustable Headrest Adjustable Armrest (4D) 2-Way Adjustable Lumbar Support Depth Adjustable Mesh Seatrest Synchronized Tilt Mechanism Engineering Plastic Base Urethane Casters 720 x 580 x 1150~1215

STANDARD COLOR & FINISHES



K10 Backrest | Mesh

BLACK**

VE-00

L.GRAY

VE-53

Seatrest | Fabric

RED BLUE HY191 HY190 SKY BLUE HY5028

GREEN

HY194



19

sit in joy. krede



K10B (BK) K10B-BS (WH)

Adjustable Armrest (4D) 2-Way Adjustable Lumbar Support Depth Adjustable Seatrest Synchronized Tilt Mechanism Engineering Plastic Base Urethane Casters

720 x 580 x 1010~1075



K10B-QW (BK) K10B-QW-BS (WH)

Adjustable Armrest (4D) 2-Way Adjustable Lumbar Support Depth Adjustable Mesh Seatrest Synchronized Tilt Mechanism Engineering Plastic Base Urethane Casters

720 x 580 x 1010~1075



GRAY HY192



BLACK HY193



BEIGE HY5016

K20

krede will satisfy clients' needs in every possible way. K20 is the best chair which meets the most with the least.



450 590 -

12222

 \odot

Jupgulike

.

Simple Is the Best, K20

K20 is a smart task chair engineered to provide

the most comfortable support for every user,

as well as offering simplicity and complete ease of use.

Minimal adjustments provide ease of use for improved user comfort.







K20 Brilliant Teamwork with You

K20 provides 2 types of chairs suitable for each different work environment.







DETAIL & FUNCTION

Weight Balance Tilt

Without any separate adjustments, K20 feels the weight of each sitter, and control the tension of tilting.



K20B-2 (BK) K20B-2-BS (WH)

Sponge Pad Backrest

Synchronized Tilt Mechanism

Engineering Plastic Base

Sponge Pad Seat

Urethane Caster

680 x 590 x 930~995

Armrest



Adjusting levers are hidden in each side of the seat aiming for the apparent simplicity.

VARIATION




K20B-1 (BK) K20B-1-BS (WH)

Elastic Mesh Backrest Armrest Sponge Pad Seat Synchronized Tilt Mechanism Engineering Plastic Base Urethane Caster

680 x 590 x 930~995

STANDARD COLOR & FINISHES













Weight Balance Tilt

Without any separate adjustments, K30 feels the weight of each sitter, and control the tension of tilting.





K30

Gift for Your Office and Home

Even with its advanced functions like weight-balance tilt or 3D armrests, the honest price goes to you just like a Christmas gift.





DETAIL & FUNCTION

VARIATION



1. Adjustable Headrest (Optional)

The headrest is height adjustable to help the user's head maintain comfortable position.

4,5. Adjustable Lumbar Support

The lumbar support is height adjustable, and the supporting pad is naturally joined with body.

7. Self Weight Adjusting Mechanism

Tilting tension of backrest is automatically adjusted according to the user's weight, and the backrest offers 4-level tilting angle adjustment for optimal comfort.

2,3. Adjustable Armrest

The armrest is height adjustable depending on user's preference, and it also offers additional forward/backward and angle adjustment.

6. Adjustable Seat

The depth of seat is adjustable (forward/backward) depending on user's preference.

8. Base & Caster

K30 is using engineering plastic starbase and urethane casters.



K30A (BK) K30A-BS (WH)

Adjustable Headrest Adjustable Armrest (3D) Adjustable Lumbar Support Depth Adjustable Seatrest Synchronized Tilt Mechanism Engineering Plastic Base Urethane Casters 650 x 590 x 1150~1215

STANDARD COLOR & FINISHES







sit in joy. **krede**



K30B (BK) K30B-BS (WH)

Adjustable Armrest (3D) Adjustable Lumbar Support Depth Adjustable Seatrest Synchronized Tilt Mechanism Engineering Plastic Base Urethane Casters

650 x 590 x 1010~1075

Backrest | Mesh





VE-59

BLUE HY190

GRAY

HY192

SKY BLUE HY5028

RED

GREEN HY194

BEIGE HY5016

HY191

K30S (side)

Chairs have a huge role in the various office environments.

Chairs are always so close to you in the various working activities.

K30 SIDE is not just a side chair but it is a real office chair.







Create a meeting space in various ways with K305

The **K30 SIDE** series, which has a variety of line-up, is very suitable when you need a chair which is easily movable and quiet, for example, meeting space at school, company, bank or library.



VARIATION



K30S-01 (BK) K30S-01-BS (WH)

4 Legs Type Back Mesh Fixed Armrest Seat Pad Urethane Casters 596 x 585 x 925

K30S-02 (BK) K30S-02-BS (WH)

Cantilever Type Back Mesh Fixed Armrest Seat Pad Glides 596 x 585 x 925

K30S-03 (BK) K30S-03-BS (WH) Swivel Type

Back Mesh Fixed Armrest Seat Pad

Urethane Casters

596 x 585 x 890~950

STANDARD COLOR & FINISHES

Body Color I Plastic







Backrest | Mesh

BLACK L.GRAY VE-00 VE-53

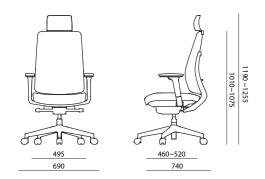


** This color is not under stock. Lead-time and quotation shall be d



K50

K50 is designed to create the best with minimal materials. Double-layer backrest supports the user's body comfortably along with hidden lumbar support. The backrest mesh of K50 prevents heat rising when seated, so you can use it in more pleasant condition.







Futuristic Vision, K50

K50 delivers a personal experience that responds

to the unique movements of user's body.

K50 with minimal adjustments provides natural comfort

through the tension of characteristic fabric and power of lumbarsupport.



5





K50

Enjoy the Fun

The integrated seat style exudes an unparalleled sense of exquisite fashion. Open up a comfortable space for you in the office, meditate, have a rest or do nothing, quietly recharge the spirit and enjoy the modern office fun.

- Annal Arts

1

K50

Futuristic Vision, K50

K50 delivers a personal experience that responds to the unique movements

of user's body.

K50 with minimal adjustments provides natural comfort through the tension


of the characteristic fabric and the power of lumbar support.





DETAIL & FUNCTION

VARIATION



1. Adjustable Headrest (Optional)

The headrest is height adjustable to help the user's head maintain comfortable position.

5. Adjustable Armrest

The armrest is height adjustable depending on user's preference, and it also offers additional forward/backward and angle adjustment.

7. Synchronized Tilt Mechanism

K50 offers optimal seating comfort by offering 4-level tilting angle adjustment and easy control of tilting tension.

2~4. Adjustable Lumbar Support

The hidden lumbar support is height adjustable, and the supporting pad is naturally joined with body.

6. Adjustable Seat

The depth of seat is adjustable (forward/backward) depending on user's preference.

8. Base & Caster

K50 is using engineering plastic starbase and urethane casters.




K50A (BK) K50A-BS (WH)

Adjustable Headrest Adjustable Armrest (3D) Adjustable Lumbar Support Depth Adjustable Seatrest Synchronized Tilt Mechanism Engineering Plastic Base Urethane Casters

690 x 740 x 1190~1255

STANDARD COLOR & FINISHES

Body Color / Plastic



Headrest, Backrest, Seatrest | Fabric

SAMBA RED	DUSTY BLUE	MIX. BEIGE	BLACK
WT-46	WT-48	WT-22	WT-00

sit in joy. **krede**



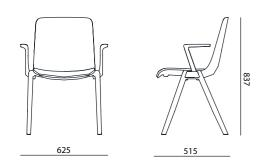
K50B (BK) K50B-BS (WH)

Adjustable Armrest (3D) Adjustable Lumbar Support Depth Adjustable Seatrest Synchronized Tilt Mechanism Engineering Plastic Base Urethane Casters

690 x 740 x 1010~1075

R30

The unibody makes the chair very light. It can be easily stacked, and easily moved. R30 is a very light chair.





Creat your space, R30

R30 is designed to offer a unique, minimal aesthetic and to provide optimal comfort for every person who sits in it.





R30

Back to the Multi-Purpose Chair

R30 focuses on the natural duty of multi-purpose chair, simple design with various options, but with the lowest price range.





CONNECTOR

It is useful when the chairs need to be placed at regular intervals. Depending on the specification of armrest, the chairs can be placed at doubled intervals.

TABLET * Observe Anti-Panic Regulation

The tablet of R30 can be used as a small table, and is foldable when it is not used.

VARIATION





Seat Pad Urethane Glides

534 x 515 x 837

R30-1-HS (GRAY) R30-1-BS (WHITE)

Armrest Seat Pad Urethane Glides

625 x 515 x 837

R30-X-HS (GRAY)


Tablet

R30-X-BS (WHITE)

Seat Pad Urethane Glides


637 x 635 x 837

STANDARD COLOR & FINISHES





Seat Pad | Fabric









HY191

HY194

BEIGE HY5016

64

R40

The easy-to-carry chair, R40, is convenient to move, and can be placed anywhere, which makes it easy to use at either normal or temporary situation. Nesting structure makes space allocation a lot easier, and its light weight gives such high convenience to both users and space manager.





Free Your Body, R40

R40 is the perfect addition to your multi-purpose or training space. The seat flips up to allow chairs to nest in neat, compact rows when not in use. Fixed arms provide upper body support, which is especially valuable during long meetings.





DETAIL & FUNCTION

Nesting

Nesting of R40 by folding up the seat offers easy handling and storage.





VARIATION



R40 (BK) R40-BS (WH)

Armrest Seat Pad Casters

584 x 504 x 827

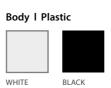


R40-1 (BK) R40-1-BS (WH)

Armrest Seat Pad Glides

584 x 504 x 827

STANDARD COLOR & FINISHES





BLACK HY6804 L.GRAY HY6801 INDIGO HY6849 BLUE GRAY RED HY6836 HY6827









GREEN HY6859




HY191



BEIGE HY5016

ITEM LIST



K10M_ALL MESH





K10B-QW



K10A-QW-BS



K10B-QW-BS



K30



K30S-03

K30A



K30B

K20





K20B-1-BS





K20B-2



K20B-2-BS

K50



K50A

K50B

73





K50A-BS



K50B-BS

ITEM LIST











R40

R30





R40-BS



R40-1-BS

R30-HS

K30S



R40





K30S-02





K30S-01

K30S-01-BS

K30S-02-BS

VALUE OF KREDE

KREDE does not compromise design and quality for price.

KREDE's unique design that leads the trend and satisfies needs of the market and customer, reliable quality meets the global standard, but highly reasonable price.

KREDE has been recognized for its design through various design awards. In addition, all KREDE chairs are officially certified the quality by **BIFMA**** to fulfill our commitment to customers.

All are the **value of KREDE**.

** All KREDE chairs have been perfectly passed BIFMA Test as of May 2023









www.krede.co.kr

krede

주 | **크레디** KREDE CO., LTD.

HEAD OFFICE A417, 25, Beobwon-ro 11gil, Songpa, Seoul, Korea T +82. 2. 6254. 5432 F +82. 2. 6254. 5433 sales@krede.co.kr

* The images in this catalog can differ from the actual product. Please confirm the actual product before purchase. * The dimension and design indicated here are subject to change depending on situations involved with product design and manufacturing.

